Aditya Birla Sun Life Nifty SDL Apr 2027 Index Fund


♥ Fund Category

Index Funds (Debt)

SIP

Monthly: Minimum ₹ 500/-

An open ended Target Maturity Index Fund tracking the Nifty SDL Apr 2027 Index. A relatively high interest rate risk and relatively low credit risk



The investment objective of the Scheme is to generate returns corresponding to the total returns of the securities as represented by the Nifty SDL Apr 2027 Index before expenses, subject to tracking errors. The Scheme does not guarantee/ indicate any returns. There can be no assurance that the objective of the Scheme will be achieved

Fund Manager

S

Fund Detail

Mr. Bhupesh Bameta & Mr. Harshil Survankar

Date of Allotment

January 28, 2022

Benchmark

Nifty SDL Apr 2027 Index

Managing Fund Since

January 28, 2022

Experience in Managing the Fund


2.2 Years

Tracking Error	
Regular	0.68%
Direct	0.68%

Load Structure (as % of NAV) (Incl. for SIP)			
Entry Load	Nil		
Exit Load	Nil		

AUM				
Monthly Average AUM	₹	4209.33	Crores	
AUM as on last day	₹	4219.10	Crores	

Total Expense Ratio (TER)			
Regular	0.50%		
Direct	0.20%		
Including additional expenses ar fees.	nd goods and service tax on management		



Savings Solutions

Modified Duration	2.34 years
Average Maturity	2.65 years
Yield to Maturity	7.45%
Macaulay Duration	2.42 years

Application Amount for fresh subscription

₹ 500 (plus in multiplies of ₹ 1)

Min. Addl. Investment

₹ 500 (plus in multiplies of ₹ 1)

PORTFOLIO *

-		
Issuer	% to Net Assets	Rating
State Government bond	87.95%	
8.72% TAMIL NADU 19SEP2026 SDL	3.91%	SOV
7.37% KARNATAKA 09NOV2026 SDL	3.80%	SOV
7.22% KARNATAKA 260CT2026 SDL	3.68%	SOV
7.62% TAMIL NADU 29MAR2027 SDL	3.58%	SOV
7.39% MAHARASHTRA 09NOV2026 SDL	3.47%	SOV
7.40% TELANGANA 09NOV2026 SDL	3.44%	SOV
KARNATAKA 7.59% 29MAR27 SDL	3.25%	SOV
7.62% UTTAR PRADESH 15FEB2027 SDL	3.10%	SOV
7.37% MAHARASHTRA 14SEP2026 SDL	2.75%	sov
7.22% MAHARASHTRA 260CT26 SDL	2.36%	SOV
6.85% UTTAR PRADESH 23NOV2026 SDL	2.34%	sov
7.86% KARNATAKA 15MAR27 SDL	2.28%	SOV
7.96% MAHARASHTRA 29JUN2026 SDL	2.16%	SOV
7.59% GUJARAT 15FEB2027 SDL	2.14%	SOV
7.37% RAJASTHAN 09NOV2026 SDL	2.02%	SOV
7.49% GUJARAT 28SEP2026 SDL	1.90%	SOV
6.58% GUJARAT 31MAR27 SDL	1.74%	SOV
7.40% MADHYA PRADESH 09NOV2026 SDL	1.66%	SOV
7.07% TAMIL NADU 14DEC2026 SDL	1.65%	SOV
7.57% GUJARAT 09NOV2026 SDL	1.54%	SOV
TAMIL NADU 07.39% 09NOV2026 SDL	1.54%	SOV
7.05% GUJARAT 14DEC2026 SDL	1.53%	SOV
7.74% TAMIL NADU 01MAR27 SDL	1.20%	SOV
7.23% TAMIL NADU 260CT2026 SDL	1.18%	SOV
7.24% UTTAR PRADESH 260CT2026 SDL	1.18%	sov
7.19% GUJARAT 25JAN2027 SDL	1.18%	sov
7.20 % KARNATAKA 25JAN2027 SDL	1.18%	sov
7.15% KARNATAKA 11JAN2027 SDL	1.18%	sov
7.76% MADHYA PRADESH 01MAR27 SDL	1.08%	sov
7.24% GUJARAT 28DEC26 SDL	1.06%	sov
7.16% MADHYA PRADESH 28SEP26 SDL	1.06%	sov
6.89% BIHAR 23NOV2026 SDL	1.05%	sov
6.54% MAHARASHTRA 09FEB2027 SDL	0.93%	SOV

Issuer	% to Net Assets	Rating
7.99% UTTAR PRADESH 29JUN2026 SDL	0.84%	SOV
7.18% HARYANA 28SEP2026 SDL	0.83%	sov
7.39% TELANGANA 14SEP2026 SDL	0.81%	SOV
6.24% MAHARASHTRA 11AUG26 SDL	0.80%	sov
7.71% GUJARAT 01MAR2027 SDL	0.69%	sov
7.85% TELANGANA 13JUL2026 SDL	0.65%	SOV
7.78% BIHAR 01MAR2027 SDL	0.60%	sov
07.64% HARYANA 29MAR27 SDL	0.60%	SOV
7.60% MADHYA PRADESH 15FEB2027 SDL	0.60%	SOV
7.59% KARNATAKA 15FEB2027 SDL	0.60%	SOV
7.42% ANDHRA 09NOV2026 SDL	0.59%	SOV
7.41% GUJARAT 190CT2026 SDL	0.59%	SOV
7.38% KERALA 09N0V2026 SDL	0.59%	SOV
7.15% KERALA 130CT2026 SDL	0.59%	SOV
7.14% KARNATAKA 130CT2026 SDL	0.59%	SOV
7.16% TAMIL NADU 11JAN2027 SDL	0.59%	SOV
7.17% UTTAR PRADESH 11JAN2027 SDL	0.59%	SOV
7.02% GUJARAT 28AUG2026 SDL	0.59%	SOV
6.83% KARNATAKA 23NOV2026 SDL	0.59%	SOV
7.85% TAMIL NADU 15MAR2027 SDL	0.48%	SOV
7.29% KERALA 28DEC2026 SDL	0.47%	SOV
7.37% TAMIL NADU 14SEP2026 SDL	0.40%	SOV
7.61% KERALA 09AUG2026 SDL	0.38%	SOV
6.24% RAJASTHAN 30JUN2026 SDL	0.36%	SOV
7.84% MAHARASHTRA 13JUL2026 SDL	0.36%	SOV
7.08% KARNATAKA 14DEC2026 SDL	0.35%	SOV
7.05% TAMIL NADU 20NOV2026 SDL	0.35%	SOV
7.80% CHATTISGARH 01MAR27 SDL	0.26%	SOV
7.64% UTTAR PRADESH 29MAR2027 SDL	0.24%	SOV
7.84% TAMIL NADU 13JUL2026 SDL	0.24%	SOV
7.86% UTTAR PRADESH 13JUL26 SDL	0.24%	SOV
KARNATAKA SDL 07.75% 01MAR27	0.24%	SOV
7.73% RAJASTHAN 01MAR2027 SDL	0.24%	SOV
7.58% TAMIL NADU 24AUG2026 SDL	0.24%	SOV

Aditya Birla Sun Life Nifty SDL Apr 2027 Index Fund

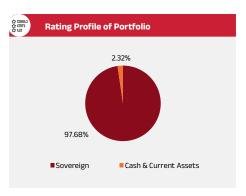
Issuer	% to Net Assets	Rating	Issu
7.4% JHARKHAND 09NOV2026 SDL	0.24%	sov	7.60
7.16% TELANGANA 130CT2026 SDL	0.24%	sov	6.9
7.14% GUJARAT 11JAN2027 SDL	0.24%	sov	8.6
8.09 ANDHRA PRADESH 15JUN26 SDL	0.20%	sov	Cas
7.58% MAHARASHTRA 24AUG2026 SDL	0.20%	sov	Gov
7.16% MAHARASHTRA 28SEP2026 SDL	0.16%	sov	Gov
7.15% MAHARASHTRA 130CT2026 SDL	0.13%	sov	Gov
7.63% UTTAR PRADESH 09AUG2026 SDL	0.12%	sov	Gov
7.39% UTTARAKHAND 14SEP2026 SDL	0.12%	sov	Gov
7.27% KARNATAKA 28DEC2026 SDL	0.12%	sov	Gov
7.17% RAJASTHAN 28SEP2026 SDL	0.12%	sov	Gov
7.16% WEST BENGAL 11JAN2027 SDL	0.12%	sov	Gov
7.15% KERALA 11JAN2027 SDL	0.12%	sov	5.74
6.85% KERALA 23NOV2026 SDL	0.12%	sov	5.6
6.29% RAJASTHAN 29DEC2026 SDL	0.12%	sov	8.19
7.38% RAJASTHAN 14SEP2026 SDL	0.08%	sov	8.2
8.27% TAMIL NADU 13JAN2026 SDL	0.07%	sov	8.3
7.63% TAMIL NADU 12APR2027 SDL	0.05%	sov	Cas
7.19% MADHYA PRADESH 25JAN2027 SDL	0.05%	sov	Tot
7.62% MADHYA PRADESH 09AUG2026 SDL	0.02%	sov	

lssuer	% to Net Assets	Rating
7.60% GUJARAT 09AUG2026 SDL	0.02%	SOV
6.9% ANDHRA 22APR2027 SDL	0.02%	SOV
8.67% MAHARASHTRA 24FEB2026 SDL	0.00%	sov
Cash Management Bills	5.91%	
Government of India	1.62%	sov
Government of India	1.55%	sov
Government of India	0.93%	sov
Government of India	0.83%	sov
Government of India	0.76%	sov
Government of India	0.22%	SOV
Government of India	0.00%	SOV
Government Bond	3.82%	
5.74% GOI 15NOV2026	2.40%	SOV
5.63% GOI 12APR2026	0.58%	SOV
8.15% GOI (MD 24/11/2026)	0.39%	sov
8.24% GOI (MD 15/02/2027)	0.24%	sov
8.33% GOI (MD 09/07/2026)	0.21%	sov
Cash & Current Assets	2.32%	
Total Net Assets	100.00%	

investment Performance	NAV as on March 31, 2024: ₹ 11.1474			
Inception - January 28, 2022	Since Inception	5 Years	3 Years	1 Year
Aditya Birla Sun Life Nifty SDL Apr 2027 Index Fund	5.13%	NA	NA	6.85%
Value of Std Investment of ₹ 10,000	11147	NA	NA	10687
Benchmark - Nifty SDL Apr 2027 Index	5.74%	NA	NA	7.35%
Value of Std Investment of ₹ 10,000	11289	NA	NA	10737
Additional Benchmark - CRISIL 10 Year Gilt Index	5.75%	NA	NA	8.52%
Value of Std Investment of ₹ 10,000	11291	NA	NA	10854

Past performance may or may not be sustained in future. The above performance is of Regular Plan - Growth Option. Kindly note that different plans have different expense Structure. Load and Taxes are not considered for computation of returns. When scheme additional benchmark returns are not available, they have not been shown. Total Schemes Co-Managed by Fund Managers is 1. Total Schemes managed by Mr. Bhupesh Bameta is 14. Total Schemes managed by Mr. Harshill Survankar is 15. Standard deviation of

Addity tracking difference computed for a 1 year horizon. If the fund is non-existent for 1 year then since inception returns are considered. Note: The exit load (if any) rate levied at the time of redemption/switch-out of units will be the rate prevailing at the time of allotment of the corresponding units. Customers may request for a separate Exit Load Applicability Report by calling our toll free numbers 1800-270-7000 or from any of our Investor Service Centers.



Savings Solutions

NAV of Plans / Options (₹)		
	Regular Plan	Direct Plan
Growth	11.1474	11.2228
IDCW ^s :	11.1474	11.2227

SIncome Distribution cum capital withdrawal

Tracking Differences	Regular	Direct
1 Year (%)	-0.62	-0.27
3 Years (%)	-	-
5 Years (%)	-	-
10 Years (%)	-	-
Since Launch (%)	-0.61	-0.29

Product Labeling Disclosures

ADITYA BIRLA SUN LIFE NIFTY SDL APR 2027 INDEX FUND (An open ended Target Maturity Index Fund tracking the Nifty SDL Apr 2027 Index. A relatively high interest rate risk and relatively low credit risk)

Income over longer term

Open ended Target Maturity Index Fund that seeks to track Nifty SDL Apr 2027 Index		
Fund	Nifty SDL Apr 2027 Index	

*Investors should consult their financial advisors if in doubt whether the product is suitable for them.

Potential Risk Class Matrix				
Credit Risk →	Relatively Low (Class A)	Moderate(Class B)	Relatively High (Class C	
Interest Rate Risk↓				
Relatively Low (Class I)				
Moderate (Class II)				
Relatively High (Class III)	A-III			

Data as on March 31, 2024 unless otherwise specified